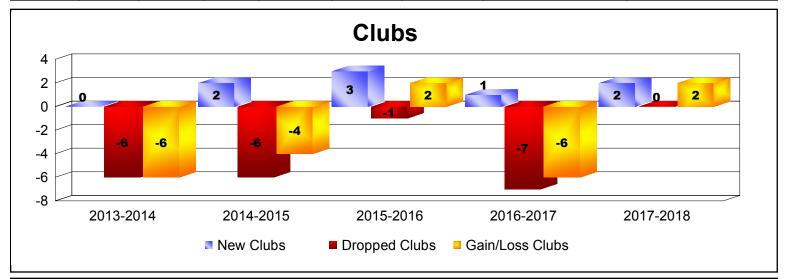
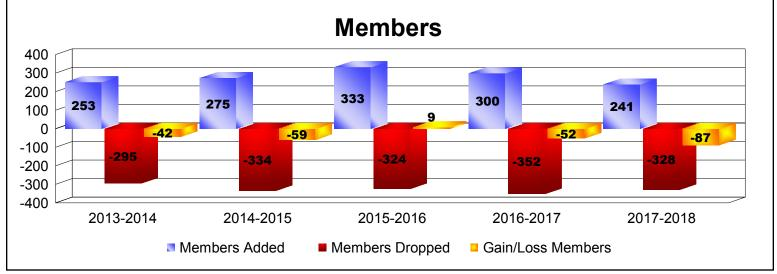
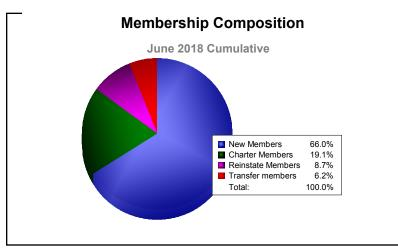
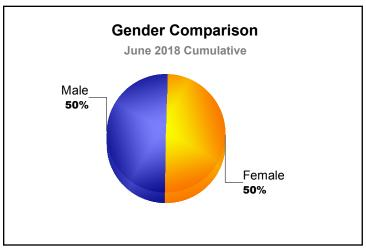
District 35 N FLORIDA As of June 2018 Cumulative

| Year | New Clubs | Dropped Clubs | Gain/ Loss Clubs | New Members | Charter Members | Reinstate Members | Transfer Members | Total Member Added | Total Members Dropped | Gain/ Loss Members |
|-----------|--------------|------------------|------------------------|----------------|--------------------|----------------------|---------------------|--------------------------|-----------------------------|--------------------------|
| 2013-2014 | 0 | -6 | -6 | 213 | 8 | 14 | 18 | 253 | -295 | -42 |
| 2014-2015 | 2 | -6 | -4 | 163 | 57 | 17 | 38 | 275 | -334 | -59 |
| 2015-2016 | 3 | -1 | 2 | 201 | 83 | 24 | 25 | 333 | -324 | 9 |
| 2016-2017 | 1 | -7 | -6 | 167 | 71 | 16 | 46 | 300 | -352 | -52 |
| 2017-2018 | 2 | 0 | 2 | 159 | 46 | 21 | 15 | 241 | -328 | -87 |
| Average | 2 | -4 | -2 | 181 | 53 | 18 | 28 | 280 | -327 | -46 |





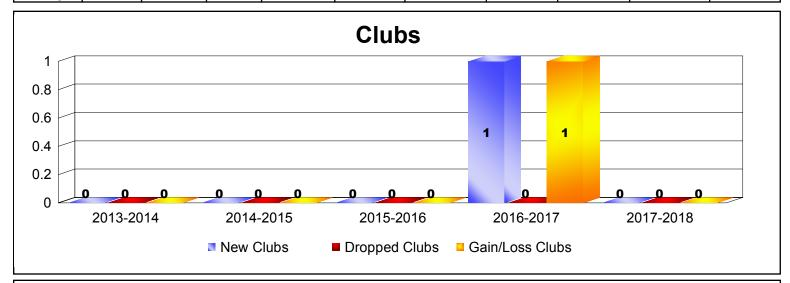


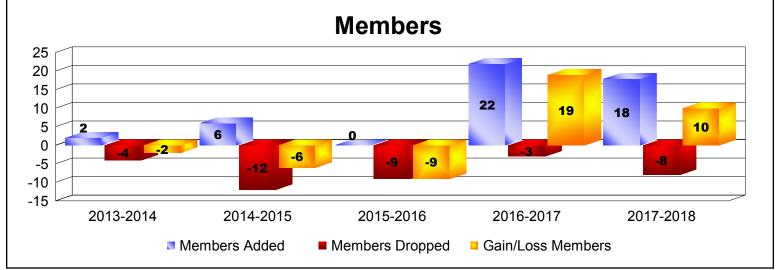


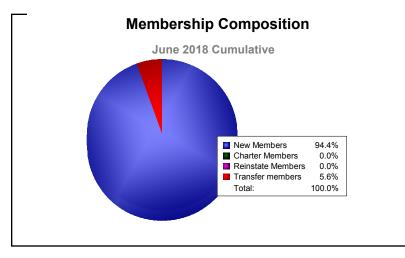
MBR0065 Page 1 of 4 8/27/2018 9:24:37AM

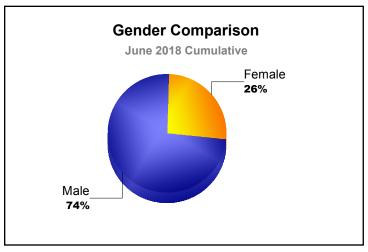
District 35 N ARUBA As of June 2018 Cumulative

| Year | New Clubs | Dropped Clubs | Gain/ Loss Clubs | New Members | Charter Members | Reinstate Members | Transfer Members | Total Member Added | Total Members Dropped | Gain/ Loss Members |
|-----------|--------------|------------------|------------------------|----------------|--------------------|----------------------|---------------------|--------------------------|-----------------------------|--------------------------|
| 2013-2014 | 0 | 0 | 0 | 2 | 0 | 0 | 0 | 2 | -4 | -2 |
| 2014-2015 | 0 | 0 | 0 | 4 | 0 | 0 | 2 | 6 | -12 | -6 |
| 2015-2016 | 0 | 0 | 0 | 0 | 0 | 0 | 0 | 0 | -9 | -9 |
| 2016-2017 | 1 | 0 | 1 | 2 | 20 | 0 | 0 | 22 | -3 | 19 |
| 2017-2018 | 0 | 0 | 0 | 17 | 0 | 0 | 1 | 18 | -8 | 10 |
| Average | 0 | 0 | 0 | 5 | 4 | 0 | 1 | 10 | -7 | 2 |



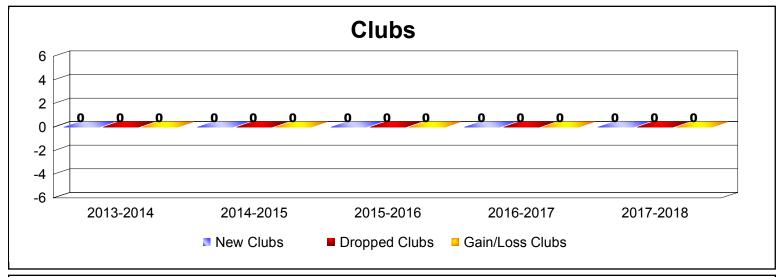


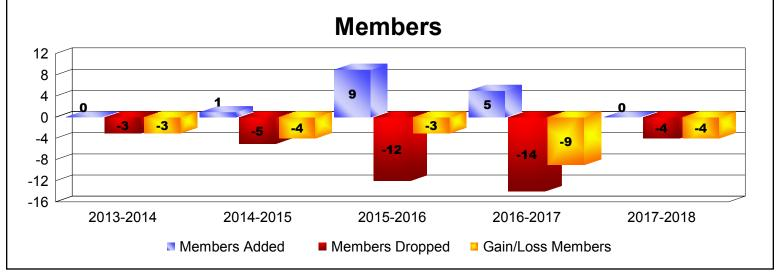




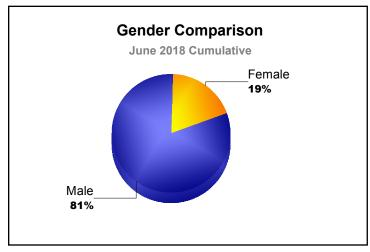
MBR0065 Page 2 of 4 8/27/2018 9:24:37AM

| Year | New Clubs | Dropped Clubs | Gain/ Loss Clubs | New Members | Charter Members | Reinstate Members | Transfer Members | Total Member Added | Total Members Dropped | Gain/ Loss Members |
|-----------|--------------|------------------|------------------------|----------------|--------------------|----------------------|---------------------|--------------------------|-----------------------------|--------------------------|
| 2013-2014 | 0 | 0 | 0 | 0 | 0 | 0 | 0 | 0 | -3 | -3 |
| 2014-2015 | 0 | 0 | 0 | 0 | 0 | 1 | 0 | 1 | -5 | -4 |
| 2015-2016 | 0 | 0 | 0 | 9 | 0 | 0 | 0 | 9 | -12 | -3 |
| 2016-2017 | 0 | 0 | 0 | 4 | 0 | 1 | 0 | 5 | -14 | -9 |
| 2017-2018 | 0 | 0 | 0 | 0 | 0 | 0 | 0 | 0 | -4 | -4 |
| Average | 0 | 0 | 0 | 3 | 0 | 0 | 0 | 3 | -8 | -5 |



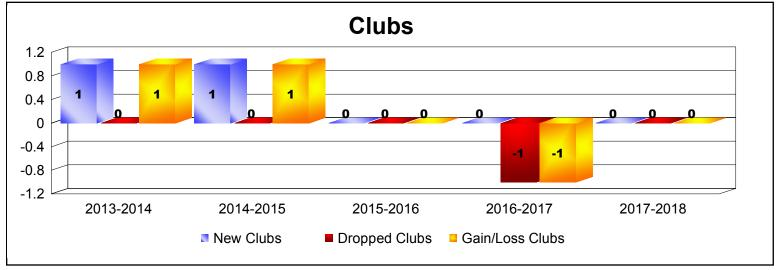


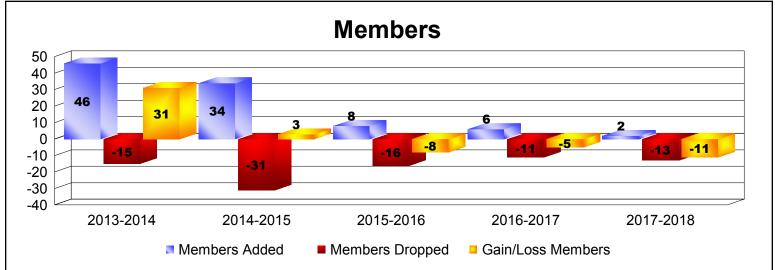


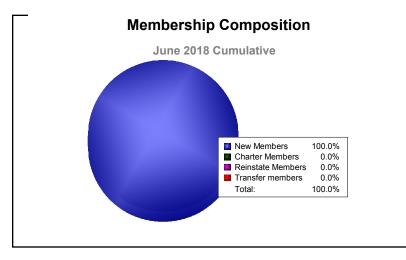


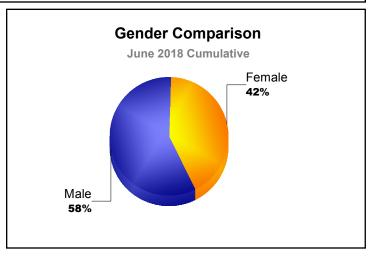
MBR0065 Page 3 of 4 8/27/2018 9:24:37AM

| Year | New Clubs | Dropped Clubs | Gain/ Loss Clubs | New Members | Charter Members | Reinstate Members | Transfer Members | Total Member Added | Total Members Dropped | Gain/ Loss Members |
|-----------|--------------|------------------|------------------------|----------------|--------------------|----------------------|---------------------|--------------------------|-----------------------------|--------------------------|
| 2013-2014 | 1 | 0 | 1 | 25 | 21 | 0 | 0 | 46 | -15 | 31 |
| 2014-2015 | 1 | 0 | 1 | 9 | 24 | 1 | 0 | 34 | -31 | 3 |
| 2015-2016 | 0 | 0 | 0 | 8 | 0 | 0 | 0 | 8 | -16 | -8 |
| 2016-2017 | 0 | -1 | -1 | 6 | 0 | 0 | 0 | 6 | -11 | -5 |
| 2017-2018 | 0 | 0 | 0 | 2 | 0 | 0 | 0 | 2 | -13 | -11 |
| Average | 0 | 0 | 0 | 10 | 9 | 0 | 0 | 19 | -17 | 2 |









MBR0065 Page 4 of 4 8/27/2018 9:24:37AM